

## **CONNECTORS**

WIRE NUT CONNECTORS

WING WIRE NUT CONNECTORS

**CLOSED END CONNECTORS** 

NON-INSULATED BUTT CONNECTORS

VINYL INSULATED BUTT CONNECTORS

NYLON INSULATED BUTT CONNECTORS

**HEAT SHRINK INSULATED BUTT CONNECTORS** 

HEAT SHRINK INSULATED SOLDER BUTT CONNECTORS

**QUICK SPLICE CONNECTORS** 

4909 Rondo Drive, Fort Worth, Texas 76106, USA

Telephone: 1-817-403-5835

Fax: 1-817-624-3721

Email: sales@sknproductsllc.com

www.sknproducts.com www.sknproductsllc.com CATALOG 2024



### **SELECTION GUIDE OF SKN CONNECTORS**



Wire Nut Connectors



Wing Wire Nut Connectors



**Closed End Connectors** 



Non-insulated Butt Connectors (Seamless)



Vinyl Insulated Butt Connectors (Butted Seam)



Nylon Insulated Butt Connectors (Seamless)



**Heat Shrink Insulated Butt Connectors (Seamless)** 



**Heat Shrink Insulated Solder Butt Connectors** 



**Quick Splice Connectors** 



### **SELECTION GUIDE OF WIRE NUT CONNECTORS**

## **Product Numbers of SKN Wire Nut Connectors**

Product	Number	Insulation	Wire	Minimum	Maximum	
300V	600V	Color	Range (AWG)	Capacity (AWG)	Capacity (AWG)	
WN71		Grey	22-16	2*22	3*16	
WN72		Blue	22-14	1*18 & 1*20	4*16 & 1*20	
	WN73	Orange	22-14	1*18 & 1*20	4*16 & 1*20	
	WN74	Yellow	18-12	2*18	4*14 & 1*18	
WN76		Red	18-10	2*14	2*10 & 2*12	

## SELECTION GUIDE OF WING WIRE NUT CONNECTORS

## **Product Numbers of SKN Wing Wire Nut Connectors**

Product Number 600V	Insulation Color	Wire Range (AWG)	Minimum Capacity (AWG)	Maximum Capacity (AWG)	
WNW51	Yellow	22-14	2*16	4*14 & 1*18	
WNW52	Red	22-14	2*14	4*12	

#### SELECTION GUIDE OF CLOSED END CONNECTORS

#### **Product Numbers of SKN Closed End Connectors**

Product Number	Wire Range (AWG)	Maximum Temperature
CCEC8A	22-16	
CCEC8B	22-14	22495 (40590)
CCEC8C	22-10	221°F (105°C)
CCEC8E	22-8	



#### **SELECTION GUIDE OF BUTT CONNECTORS**

Product Numbers of SKN Non-insulated Butt Connectors (Seamless Tube, Tin Plated)

Product Number	Wire Range (AWG)	Maximum Temperature			
B7A	22-18				
B7B	16-14				
B7C	12-10	221°F (105°C)			
B7E	8				
B7F	6				
B7G	4				
B7H	2	302°F (150°C)			
B7J	1/0				
B7K	2/0				
B7L	3/0	347°F (175°C)			
B7M	4/0				

## Product Numbers of SKN Vinyl Insulated Butt Connectors (Butted Seam)

Product Number	Insulation Color	Wire Range (AWG)	Maximum Temperature			
B4A	Red	22-18				
B4B	Blue	16-14	167°F (75°C)			
B4C	Yellow	12-10				

## Product Numbers of SKN Vinyl Insulated Butt Connectors (Brazed Seam)

Product Number	Insulation Color	Wire Range (AWG)	Maximum Temperature			
B4E	Red	8				
B4F	Blue	6	221°F (105°C)			
B4G	Yellow	4				

## **Product Numbers of SKN Nylon Insulated Butt Connectors (Seamless Tube)**

Product Number	Insulation Color	Wire Range (AWG)	Maximum Temperature			
B8AL	Red	22-18				
B8BL	Blue	16-14	221°F (105°C)			
B8CL	Yellow	12-10				



## Product Numbers of SKN Heat Shrink Insulated Butt Connectors (Seamless Tube)

Product Number	Insulation Color	Wire Range (AWG)	Maximum Temperature				
B8SHS	White	26-24					
B8AHS	Red	22-18					
B8BHS	Blue	16-14	221°F (105°C)				
B8CHS	Yellow	12-10					
B8EHS	Red	8					

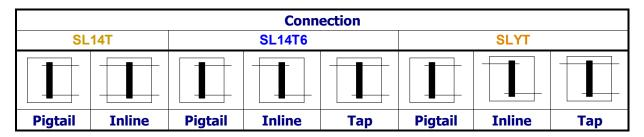
## Product Numbers of SKN Heat Shrink Insulated Solder Butt Connectors

Product Number	Insulation Color	Wire Range (AWG)	Maximum Temperature		
B8SSHS	White	26-24			
B8ASHS	Red	22-18	257°E (425°C)		
B8BSHS	Blue	16-14	257°F (125°C)		
B8CSHS	Yellow	12-10			

## SELECTION GUIDE OF QUICK SPLICE CONNECTORS

## **Product Numbers of SKN Non-insulated Butt Connectors (Seamless, Tin Plated)**

Product Number	Vinyl Color	Wire Range (AWG)	Wire Stop
SL14T	Beige	18-14	NO
SL14T6	Blue	10-14	YES
SLYT	Yellow	12-10	YES





#### FEATURES OF WIRE NUT CONNECTORS

- UL listed
- Polyvinyl insulated
- Steel plated on wire spring insert material
- Ease of wire insertion with threaded entry shell
- Deep and wide skirt for maximum dielectric protection
- Ease of gripping with wire spring creating its own threads
- Wire range indicated by industry standard color coding
- Maximum temperature 221°F (105°C)
- Maximum voltage 300V and 600V, respectively

#### For Copper Wire only

#### FEATURES OF WING WIRE NUT CONNECTORS

- UL listed
- Polyvinyl insulated
- Steel plated on wire spring insert material
- Ease of wire insertion with threaded entry shell
- Deep and wide skirt for maximum dielectric protection
- Ease of gripping with wire spring creating its own threads
- Wire range indicated by industry standard color coding
- Maximum temperature 221°F (105°C)
- Maximum voltage 600V

#### For Copper Wire only

#### FEATURES OF CLOSED END CONNECTORS

- UL listed
- RoHS
- Nylon insulated
- Tin plated copper sleeves inserted
- Maximum temperature 221°F (105°C)
- Maximum voltage 600V









#### FEATURES OF NON-INSULATED BUTT CONNECTORS

- UL listed
- Electro tin plated
- Manufactured from electrolytic copper seamless tube
- Ease of wire insertion with chamfered barrel
- Wire stop for wire positioning built on the middle of the butt connectors
- Maximum temperature 221°F (105°C), 302°F (150°C) and 347°F (175°C), respectively
- Maximum voltage 600V

For Copper Wire only

### FEATURES OF VINYL INSULATED BUTT CONNECTORS

- Polyvinyl insulated
- Manufactured from electrolytic copper
- Electro tin plated for copper parts
- Butted seam (22 through 10 ga)
- Brazed seam (8 through 4 ga)
- Ease of wire insertion with beveled mouth entry and flared barrel mouth
- Wire stop for wire positioning built on the middle of the butt connectors
- Wire range indicated by industry standard color coding
- Maximum temperature 167°F (75°C) and 221°F (105°C), respectively
- Maximum voltage 300V





#### FEATURES OF NYLON INSULATED BUTT CONNECTORS

- UL listed
- Nylon insulated
- Manufactured from electrolytic copper seamless tube
- Electro tin plated for copper parts
- Ease of wire insertion with chamfered barrel and funnel barrel construction
- Wire stop for wire positioning built on the middle of the butt connectors
- Wire range indicated by industry standard color coding
- Maximum temperature 221°F (105°C)
- Maximum voltage 600V

For Copper Wire only

#### FEATURES OF HEAT SHRINK INSULATED BUTT CONNECTORS

- UL listed
- Translucent dual wall polyolefin shrinkable tubing with meltable liner insulated
- Manufactured from electrolytic copper seamless tube
- Electro tin plated for copper parts
- Ease of wire insertion with chamfered barrel
- Wire stop for wire positioning built on the middle of the butt connectors
- Wire range indicated by industry standard color coding
- Shrink ratio 3:1
- Maximum temperature 221°F (105°C)
- Minimum shrink temperature 230°F (110°C)
- Maximum voltage 600V







## FEATURES OF HEAT SHRINK INSULATED SOLDER BUTT CONNECTORS

- Translucent sleeves providing visual inspection
- Waterproof for wiring splices
- Ease of soldering process
- Wire range indicated by industry standard color coding
- Shrink ratio 2:1
- Maximum temperature 257°F (125°C)
- Minimum shrink temperature 284°F (140°C)
- Maximum voltage 600V

For Copper Wire only

## FEATURES OF QUICK SPLICE CONNECTORS

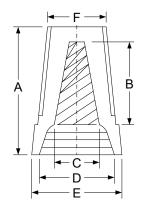
- Polyvinyl housings
- Metal inserts made with brass with electro tin plate
- Maximum temperature 167°F (75°C)
- Maximum voltage 300V



WIRE NUT CONNECTORS SPECIFICATIONS

## **SPECIFICATIONS OF WIRE NUT CONNECTORS**





- All wire nut connectors are UL listed.
- All wire nut connectors are polyvinyl insulated.
- Wire spring insert material is steel plated.
- Maximum temperature is 221°F (105°C).



Product Number	Vinyl Color	Wire Range (AWG)	Min. Capacity (AWG)	Max. Capacity (AWG)	Voltage Rating	A	В	С	D	E	F	Strip Length
WN71	Grey	22-16	2*22	3*16	300V	0.593"	0.340"	0.091"	0.254"	0.350"	0.231"	
WN72	2 Blue 00.14 1110.0.1100 1110.0.110	4*16 & 1*20	3007	0.694"	0.430"	0.112"	0.276"	0.387"	0.276"	0.500"		
WN73	Orange	22-14	1*18 & 1*20	4 10 & 1 20		0.862"	0.479"	0.127"	0.378"	0.492"	0.342"	0.500
WN74	Yellow	18-12	2*18	4*14 & 1*18	600V	0.956"	0.492"	0.180"	0.426"	0.544"	0.396"	
WN76	Red	18-10	2*14	2*10 & 2*12		1.022"	0.566"	0.210"	0.513"	0.628"	0.455"	0.750"

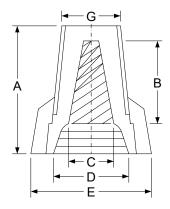
<sup>\*</sup> All dimensions in inches

WING WIRE NUT CONNECTORS

**SPECIFICATIONS** 

## SPECIFICATIONS OF WING WIRE NUT CONNECTORS





- All wing wire nut Connectors are UL listed.
- All wing wire nut Connectors are polyvinyl insulated.
- Wire spring insert material is steel plated.
- Maximum temperature is 221°F (105°C).



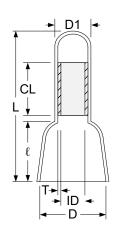
Product Number	Vinyl Color	Wire Range (AWG)	Min. Capacity (AWG)	Max. Capacity (AWG)	Voltage Rating	A	В	С	D	E	F	Strip Length
WNW51	Yellow	22-14	2*16	4*14 & 1*18	600V	1.000"	0.569"	0.236"	0.380"	0.686"	0.342"	0.500"
WNW52	Red	ZZ-14	2*14	4*12		1.207"	0.735"	0.334"	0.492"	0.880"	0.367"	0.750"

<sup>\*</sup> All dimensions in inches

CLOSED END CONNECTORS SPECIFICATIONS

## SPECIFICATIONS OF CLOSED END CONNECTORS





- All closed end connectors are UL listed
- All closed end connectors are with RoHS
- All closed end connectors are nylon insulated
- Tin plated copper sleeves are inserted.
- Maximum temperature is 221°F (105°C).





Product Number	Wire Range (AWG)	Voltage Rating	ID	D	D1	L	e	CL	т
CCEC8A	22-16		0.102"	0.307"	0.201"	0.760"	0.299"	0.268"	0.015"
CCEC8B	22-14	600V	0.130"	0.311"	0.220"	0.795"	0.335"	0.268"	0.013"
CCEC8C	22-10	0007	0.169"	0.413"	0.283"	0.972"	0.441"	0.307"	0.024"
CCEC8E	22-8		0.205"	0.480"	0.362"	1.075"	0.512"	0.346"	0.033"

<sup>\*</sup> All dimensions in inches



**CLOSED END CONNECTORS** 

RECOMMENDED TOOLS

## RECOMMENDED TOOLS FOR CLOSED END CONNECTORS



**Eclipse Luner Series Ratcheted Crimper** 

Product Number: 300-141



Eclipse Round Cable Cutter

Product Number: 200-046



**Eclipse Wire Stripping** Tool

Product Number: 200-003

RECOMMENDED TO	OLS FOR CLOSED	Crimp Tool Wire Cutter Wire Stripper			
ALL	Crimp Tool	Wire Cutter	Wire Stripper		
CLOSED END CONNECTORS	300-141	200-046	200-003		

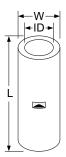


NON-INSULATED BUTT CONNECTORS

**SPECIFICATIONS** 

# SPECIFICATIONS OF NON-INSULATED BUTT CONNECTORS (SEAMLESS TUBE)





- All non-insulated butt connectors are UL listed.
- All non-insulated butt connectors are seamless.
- Wire stop for wire positioning is built on the middle of each butt connector.
- Maximum voltage is 600V.



Product Number	Wire Range	Max. Temp.	Length	Barrel I.D.	Width	Barrel Length	Funnel Barrel	Strip Length	Copper Thickness	Wire Insulation diameter
Italiibei	(AWG)	i Cilip.	L	ID	W	Length	Width	Length	TimeRitess	Φ
B7A	22-18		0.618"	0.063"	0.126"	0.282"	0.070"	0.282"	0.032"	0.025" - 0.040"
B7B	16-14		0.664"	0.094"	0.157"	0.305"	0.100"	0.305"	0.032	0.051" - 0.064"
В7С	12-10	221°F (105°C)	0.827"	0.133"	0.212"	0.386"	0.141"	0.386"	0.039"	0.081" - 0.102"
B7E	8	(100 0)	0.830"	0.182"	0.276"	0.388"	0.190"	0.388"	0.047"	0.128" - 0.144"
B7F	6		1.022"	0.236"	0.350"	0.481"	0.246"	0.481"	0.057"	0.162" - 0.182"
B7G	4		1.147"	0.292"	0.437"	0.537"	0.303"	0.537"	0.070"	0.204"
В7Н	2	302°F (150°C)	1.260"	0.367"	0.516"	0.593"	0.378"	0.593"	0.073"	0.258"
B7J	1/0	(100 0)	1.423"	0.448"	0.602"	0.675"	0.459"	0.675"	0.077"	0.324"
B7K	2/0		1.463"	0.524"	0.688"	0.694"	0.534"	0.694"	0.082"	0.364"
B7L	3/0	347°F (175°C)	1.487"	0.562"	0.757"	0.706"	0.572"	0.706"	0.098"	0.409"
В7М	4/0	(175 0)	1.560"	0.649"	0.865"	0.743"	0.662"	0.743"	0.108"	0.460"

<sup>\*</sup> All dimensions in inches



NON-INSULATED BUTT CONNECTORS

**RECOMMENDED TOOLS** 

## RECOMMENDED TOOLS FOR NON-INSULATED BUTT CONNECTORS (SEAMLESS TUBE)



Non-insulated Terminal Crimper Product Number: 300-055



Heavy Duty Handheld Hexagon Crimper Product Number: RC408SKN



Round Cable Cutter Product Number: 200-046



**Heavy Duty Cable Cutter** Product Number: 200-006



Wire Stripping Tool
Product Number: 200-003



Rotary Cable Slitter Product Number: 200-009

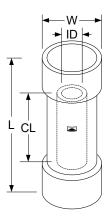
RECOMMENDED TOOLS FOR NON-INSULATED BUTT CONNECTORS										
Product Number	Crimp Tool	Wire Cutter	Wire Stripper							
B7A - B7C	300-055	200-046	200-003							
B7E - B7F	300-055	200-006	200-009							
B7G - B7M	RC408SKN	200-006	200-009							

VINYL INSULATED BUTT CONNECTORS

**SPECIFICATIONS** 

## SPECIFICATIONS OF VINYL INSULATED BUTT CONNECTORS





- Copper parts inserted in all vinyl insulated butt connectors are tin plated.
- Vinyl insulated butt connectors (22 through 10 ga) are with butted seam
- Vinyl insulated butt connectors (8 through 4 ga) are with brazed seam.
- Wire stop for wire positioning is built on the middle of each butt connector.
- Maximum voltage is 300V.

Product Number	Vinyl Color	Seaming	Wire Range	Max. Temp.	Copper Length	Barrel I.D.	Vinyl Length	Vinyl Width	Barrel Length	Copper Thickness	Strip Length
			(AWG)		CL	ID	L	W	•		
B4A	Red		22-18		0.618"	0.063"	1.040"	0.173"	0.282"	0.032"	
B4B	Blue	Butted Seam	16-14	167°F (75°C)	0.664"	0.094"	0.984"	0.185"	0.305"	0.002	0.250"
B4C	Yellow		12-10		0.566"	0.133"	1.050"	0.268"	0.386"	0.039"	
B4E	Red		8		0.830"	0.182"	1.644"	0.320"	0.388"	0.047"	
B4F	Blue	Brazed Seam	6	221°F (105°C)	1.022"	0.236"	1.775"	0.386"	0.481"	0.057"	0.500"
B4G	Yellow		4	(103 C)	1.142"	0.307"	2.067"	0.614"	0.512"	0.069"	1

<sup>\*</sup> All dimensions in inches



VINYL INSULATED BUTT CONNECTORS

**RECOMMENDED TOOLS** 

## RECOMMENDED TOOLS FOR VINYL INSULATED BUTT CONNECTORS



**Eclipse Luner Series Ratcheted Crimper** 

Product Number: 300-141



**Eclipse Round Cable Cutter** 

Product Number: 200-046



**Eclipse Wire Stripping** Tool

Product Number: 200-003

RECOMMENDED TO	RECOMMENDED TOOLS FOR VINYL INSULATED BUTT CONNECTORS									
ALL	Crimp Tool	Wire Cutter	Wire Stripper							
VINYL INSULATED BUTT CONNECTORS	300-141	200-046	200-003							

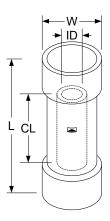


NYLON INSULATED BUTT CONNECTORS

**SPECIFICATIONS** 

# SPECIFICATIONS OF NYLON INSULATED BUTT CONNECTORS (SEAMLESS TUBE)





- All nylon insulated butt connectors are UL listed.
- All copper parts inserted in all nylon insulated butt connectors are tin plated.
- All nylon insulated butt connectors are seamless.
- Wire stop for wire positioning is built on the middle of each butt connector.
- Maximum voltage is 600V.



Product Number	•	Wire Range	Max. Temp.	Copper Length	Barrel I.D.	Nylon Length	Nylon Width	Barrel Length	Funnel Barrel	Copper Thickness	Strip Length
- Tuniber	00.0.	(AWG)	. ср.	CL	ID	L	W	Length	Width		
B8AL	Red	22-18		0.618"	0.063"	1 050"	0.146"	0.282"	0.070"	0.022"	
B8BL	Blue	16-14	221°F (105°C)	0.664"	0.094"	1.050"	0.163"	0.305"	0.100"	0.032"	0.250"
B8CL	Yellow	12-10	(100 0)	0.827"	0.133"	1.250"	0.240"	0.386"	0.141"	0.039"	

<sup>\*</sup> All dimensions in inches



NYLON INSULATED BUTT CONNECTORS

**RECOMMENDED TOOLS** 

# RECOMMENDED TOOLS FOR NYLON INSULATED BUTT CONNECTORS (SEAMLESS TUBE)



**Eclipse Luner Series Ratcheted Crimper** 

Product Number: 300-141



**Eclipse Round Cable Cutter** 

Product Number: 200-046



**Eclipse Wire Stripping Tool** 

Product Number: 200-003

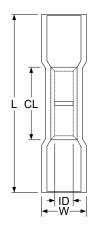
RECOMMENDED TO	OLS FOR NYLON I	INSULATED BUTT (	CONNECTORS
ALL	Crimp Tool	Wire Cutter	Wire Stripper
NYLON INSULATED BUTT CONNECTORS	300-141	200-046	200-003

HEAT SHRINK INSULATED BUTT CONNECTORS

**SPECIFICATIONS** 

## SPECIFICATIONS OF HEAT SHRINK INSULATED BUTT CONNECTORS (SEAMLESS TUBE)





- All copper parts inserted in all heat shrink insulated butt connectors are UL listed.
- All copper parts inserted in all heat shrink insulated butt connectors are tin plated.
- All heat shrink insulated butt connectors are seamless.
- Wire stop for wire positioning is built on the middle of each butt connector.
- Shrink ratio is 3:1.
- Minimum shrink temperature is 230°F (110°C).
- Maximum voltage is 600V.



Product Number	Heat Shrink Color	Wire Range (AWG)	Maximum Temperature	Copper Length	Barrel I.D.	Heat Shrink Length	Heat Shrink Width	Barrel Length	Copper Thickness	Strip Length
	30.01	(2111-0)		CL	ID	L	W			
B8SHS	White	26-24		0.472"	0.051"	1.138"	0.183"	0.211"	0.016"	0.211"
B8AHS	Red	22-18		0.618"	0.063"	1.417"	0.231"	0.282"	0.031"	
B8BHS	Blue	16-14	221°F (105°C)	0.664"	0.094"	1.587"	0.243"	0.305"	0.032"	0.250"
B8CHS	Yellow	12-10		0.827"	0.133"	1.882"	0.313"	0.386"	0.039"	
B8EHS	Red	8		0.830"	0.181"	1.929"	0.337"	0.388"	0.047"	0.388"

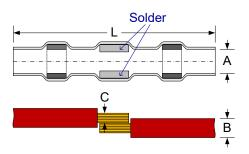
<sup>\*</sup> All dimensions in inches

HEAT SHRINK INSULATED SOLDER BUTT CONNECTORS

**SPECIFICATIONS** 

## SPECIFICATIONS OF HEAT SHRINK INSULATED SOLDER BUTT CONNECTORS





- All heat shrink insulated solder butt connectors are waterproof for wiring splices.
- Translucent sleeves provide visual inspection.
- Shrink ratio is 2:1.
- Minimum shrink temperature is 284°F (140°C).
- Maximum voltage is 600V.

Product Number	Heat Shrink Color	Wire Range (AWG)	Maximum Temperature	Heat Shrink Length	Shrink Shrink Dimensions			
	00.01	(All C)		L	A	B Min	B Max / C Max	C Min
B8SSHS	White	26-24		1.024"	0.067"	0.016"	0.067"	0.030"
B8ASHS	Red	22-18	257°F (425°C)		0.106"	0.051"	0.106"	0.047"
B8BSHS	Blue	16-14	257°F (125°C)	1.575"	0.177"	0.071"	0.177"	0.079"
B8CSHS	Yellow	12-10			0.236"	0.110"	0.236"	0.134"

<sup>\*</sup> All dimensions in inches



HEAT SHRINK INSULATED BUTT CONNECTORS

**RECOMMENDED TOOLS** 

# RECOMMENDED TOOLS FOR HEAT SHRINK INSULATED BUTT CONNECTORS (SEAMLESS)



**Heat Shrink Terminals Ratcheted Crimper** Product Number: RCHS03C8



Round Cable Cutter Product Number: 200-046



Wire Stripping Tool
Product Number: 200-003



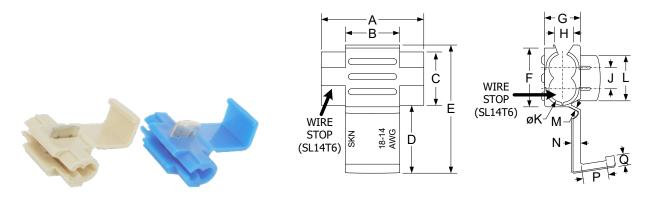
**Steinel Heat Gun** Product Number: SV-803

RECOMMENDED TO	RECOMMENDED TOOLS FOR HEAT SHRINK INSULATED BUTT CONNECTORS										
ALL	Crimp Tool	Wire Cutter	Wire Stripper	Heat Gun							
HEAT SHRINK INSULATED BUTT CONNECTORS	RCHS03C8	200-046	200-003	SV-803							


**QUICK SPLICE CONNECTORS** 

**SPECIFICATIONS** 

## SPECIFICATIONS OF QUICK SPLICE CONNECTORS



#### **CONNECTION**



- Material of housings is vinyl.
- Metal inserts are made with brass finished with electro tin plate.
- Maximum temperature is 167°F (75°C).
- Maximum voltage is 300V.
- Common pliers are recommended for installation.

Product Number	Vinyl Color	Wire Stop	Wire Range (AWG)	Brass Insert Thickness	A	В	С	D	E
SL14T	Beige	No	18-14	0.000"	0.900"	0.424"	0.254"	" 0.548"	0.998"
SL14T6	Blue	Yes	10-14	0.033"	0.800"		0.354"		

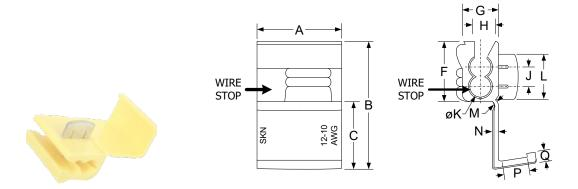
Product Number	F	G	н	J	øK	L	М	N	P	Q
SL14T	0.436"	0.230"	0.060"	0.142"	0.140"	0.200"	0.019"	0.050"	0.250"	0.074"
SL14T6		0.230	0.000	0.142	0.140	0.390"	0.019	0.050	0.250	0.074

<sup>\*</sup> All dimensions in inches

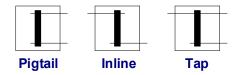
QUICK SPLICE CONNECTORS

**SPECIFICATIONS** 

## SPECIFICATIONS OF QUICK SPLICE CONNECTORS



#### CONNECTION



- Material of housings is vinyl.
- Metal inserts are made with brass finished with electro tin plate.
- Maximum temperature is 167°F (75°C).
- Maximum voltage is 300V.
- Common pliers are recommended for installation.

Product Number	Vinyl Color	Wire Stop	Wire Range (AWG)	Brass Insert Thickness	A	В	С
SLYT	Yellow	Yes	12-10	0.0375"	0.815"	1.280"	0.644"

Product Iumber	F	G	н	J	øK	L	М	N	Р	Q
SLYT	0.601"	0.404"	0.152"	0.140"	0.177"	0.389"	0.0265"	0.063"	0.395"	0.091"

<sup>\*</sup> All dimensions in inches





### IMPORTANT NOTES FOR PURCHASERS AND USERS

Before using this product, user should determine the suitability of the product for its intended use.

SKN expressly disclaims the implied warranties and conditions of merchantability and fitness for a particular purpose. In no case shall SKN be liable under any legal theory, including but not limited to contract or strict liability, for any direct, indirect, special, incidental, or consequential damages resulting from product use.

Made in China



WARRANTY; LIMITED REMEDY; LIMITED LIABILITY

### WARRANTY; LIMITED REMEDY; LIMITED LIABILITY

This product will be free from defects in material and manufacture as the date of purchase. SKN makes no other warranties including, but not limited to, any implied warranty of merchantability or fitness for a particular purpose. If this product is defective within the warranty period stated above, your exclusive remedy shall be, at SKN's option, to replace or repair or refund the purchase price of SKN product. Except where prohibited by Law, SKN will not be liable for any loss or damage arising from SKN product, whether direct, indirect, special, incidental or consequential regardless of the legal theory asserted.